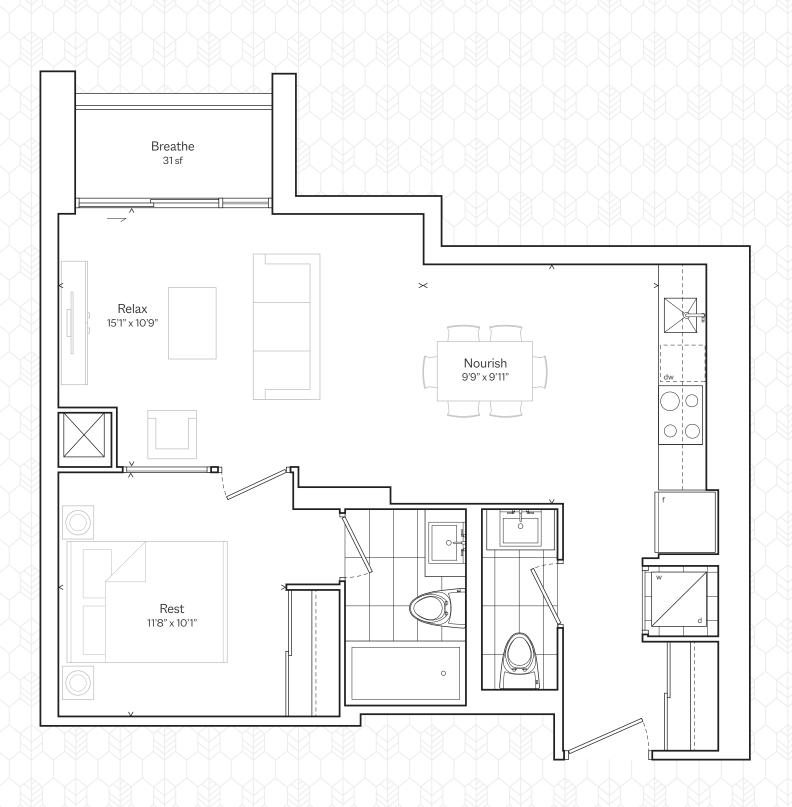


A1 one bedroom

606 SF PLUS 31 SF BALCONY 637 SF TOTAL



Suite		- Ir	nterior	Ext	terior	то	TAL
327 527 62	27 727	(606 sf		31 sf	63	7 sf





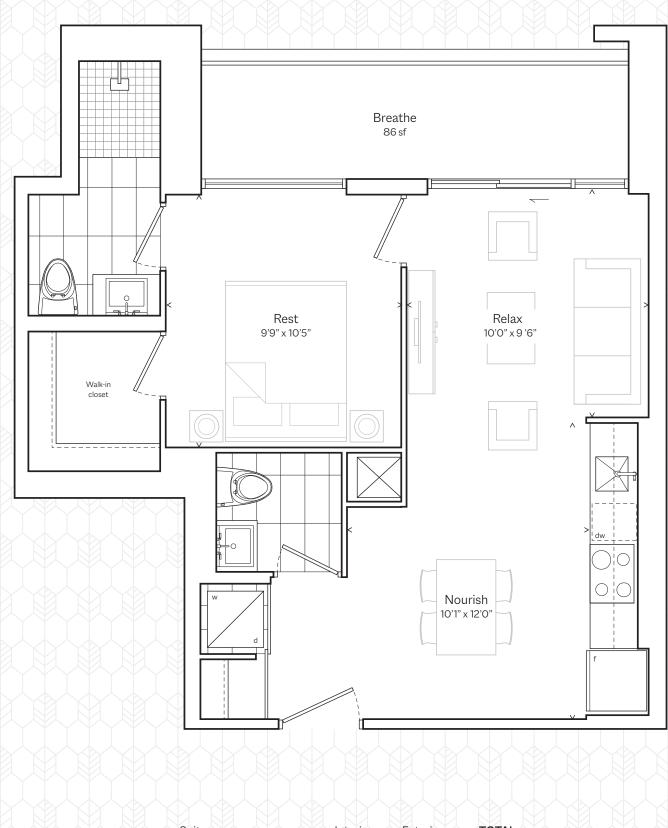




one bedroom

575 SF PLUS 86 SF BALCONY 661 SF TOTAL

A2



Suite	Interior	Exterior	TOTAL
301 501 601 701	575 sf	86 sf	661 sf

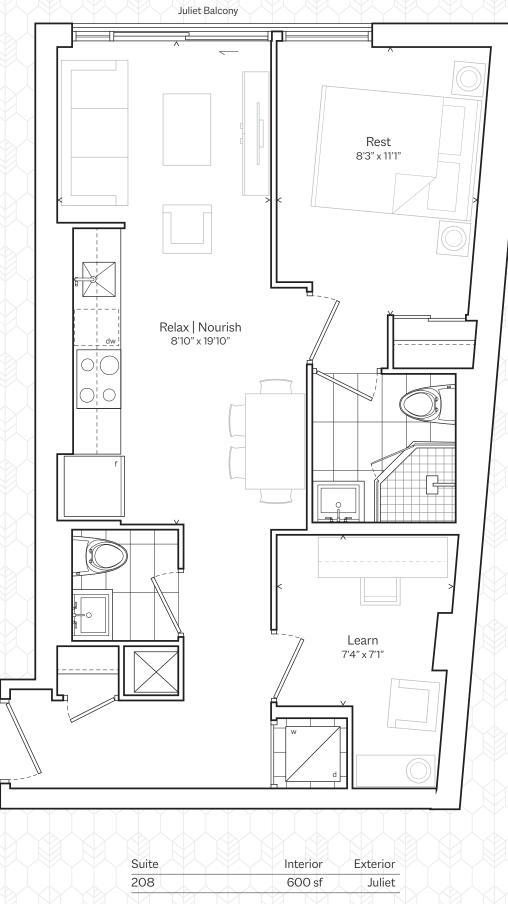






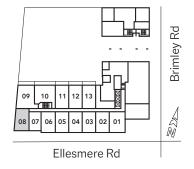


600 SF PLUS JULIET BALCONY





LEVEL 2

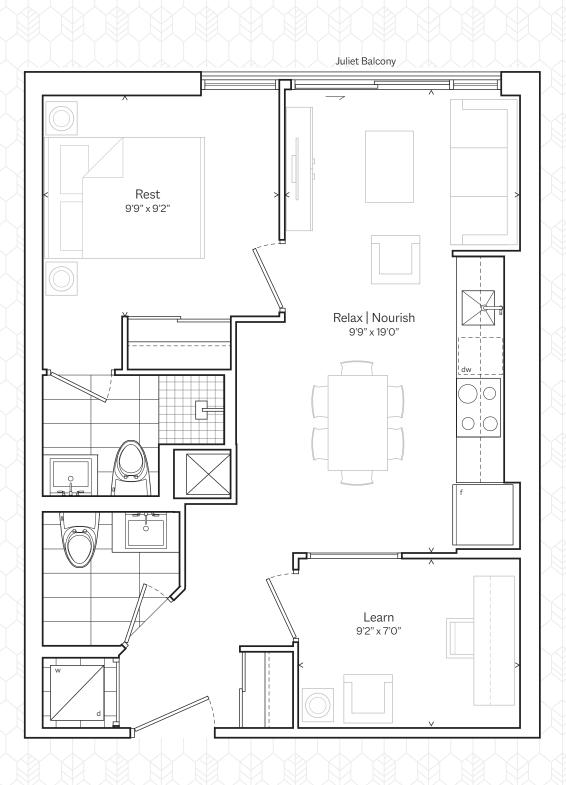






565 SF PLUS JULIET BALCONY

B2



Suite	Interior	- Exterior
207	565 sf	f Juliet



LEVEL 2

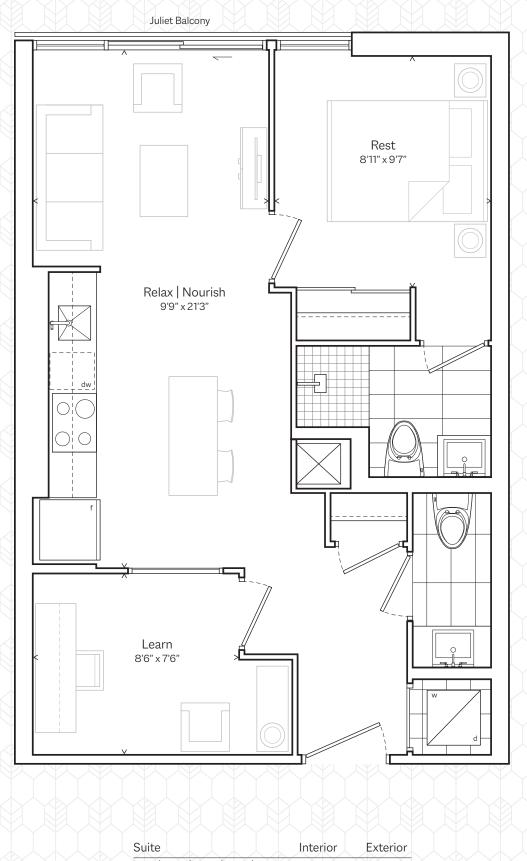






588 SF PLUS JULIET BALCONY

B3



202 | 203 | 204 | 205 | 206 588 sf Juliet

LEVEL 2

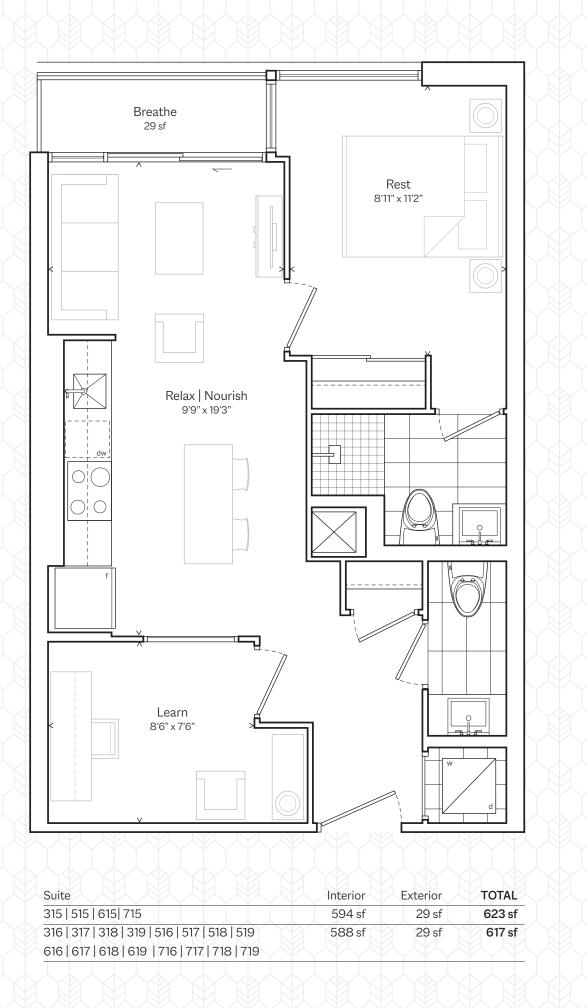






588 SF PLUS 29 SF BALCONY 617 SF TOTAL

B4





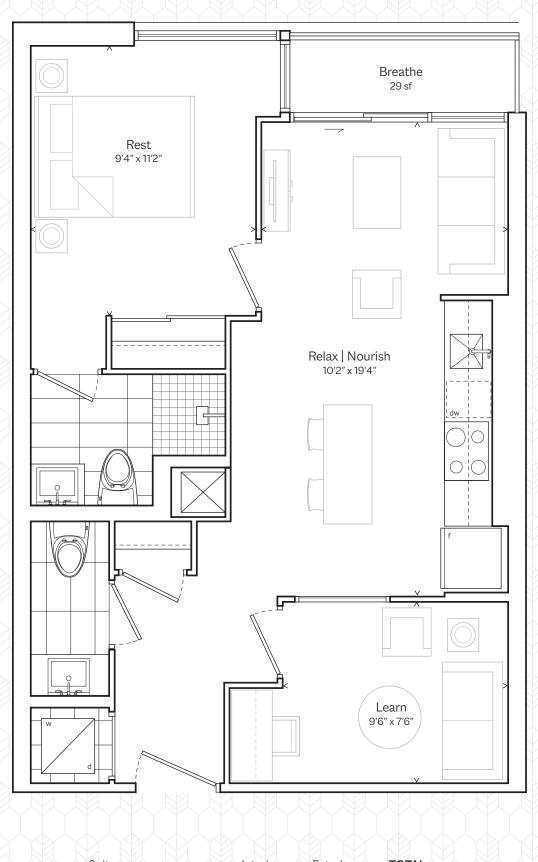




B4A

one bedroom+den

620 SF PLUS 29 SF BALCONY 649 SF TOTAL



 Suite
 Interior
 Exterior
 TOTAL

 320 | 520 | 620 | 720
 620 sf
 29 sf
 649 sf



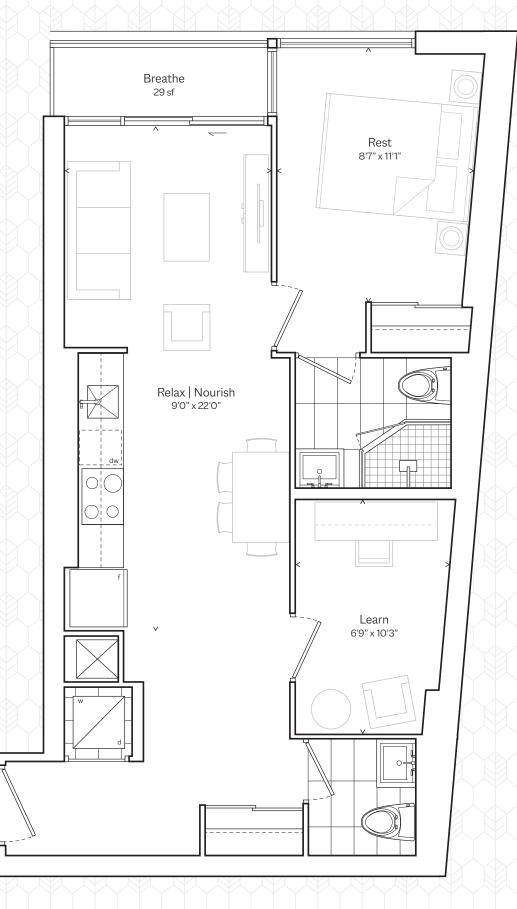






655 SF PLUS 29 SF BALCONY **684 SF TOTAL**

B5



Exterior TOTAL Interior

Suite	Interior	Exterior	TOTAL
321 521 621 721	655 sf	29 sf	684 sf



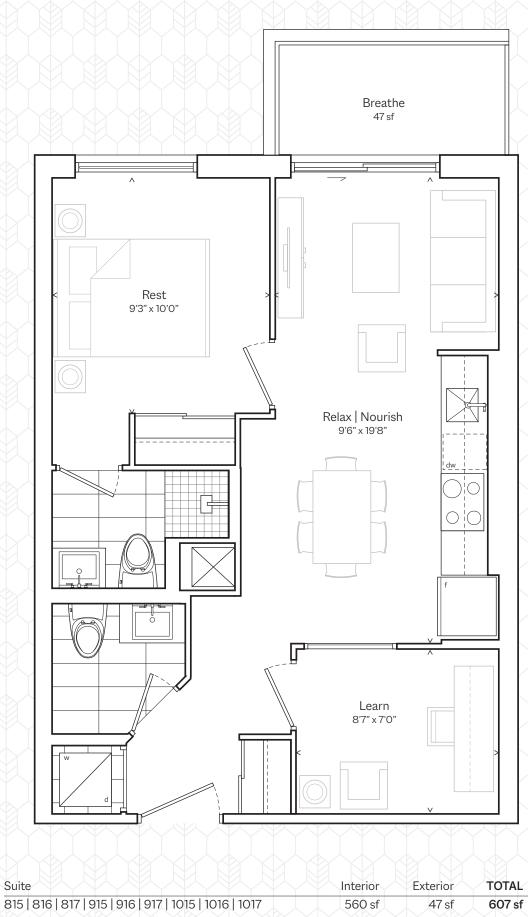




B6

one bedroom+den

560 SF PLUS 47 SF BALCONY 607 SF TOTAL



1115 | 1116 | 1117 | 1215 | 1216 | 1217



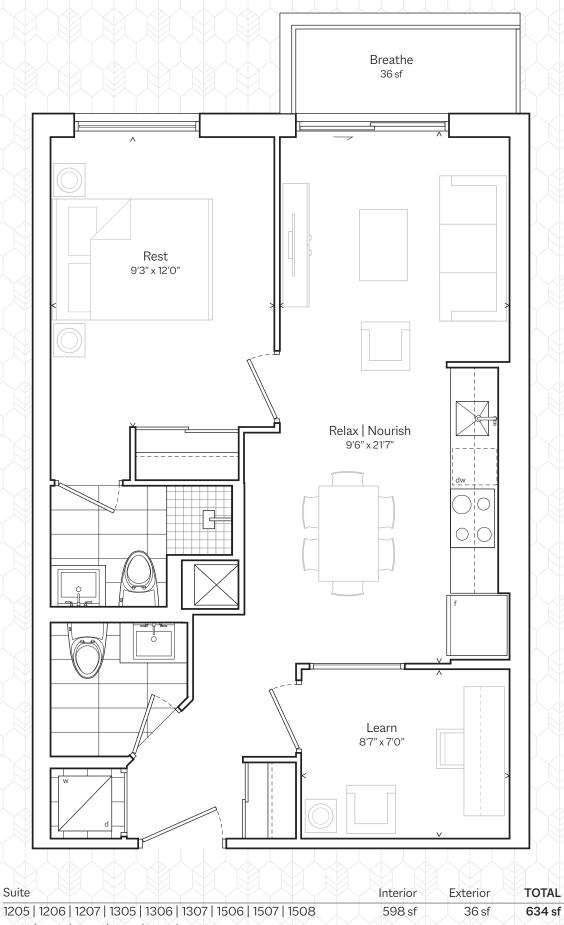




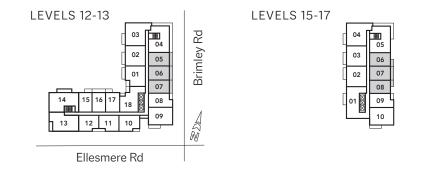
B6B

one bedroom+den

598 SF PLUS 36 SF BALCONY 634 SF TOTAL



1606 | 1607 | 1608 | 1706 | 1707 | 1708

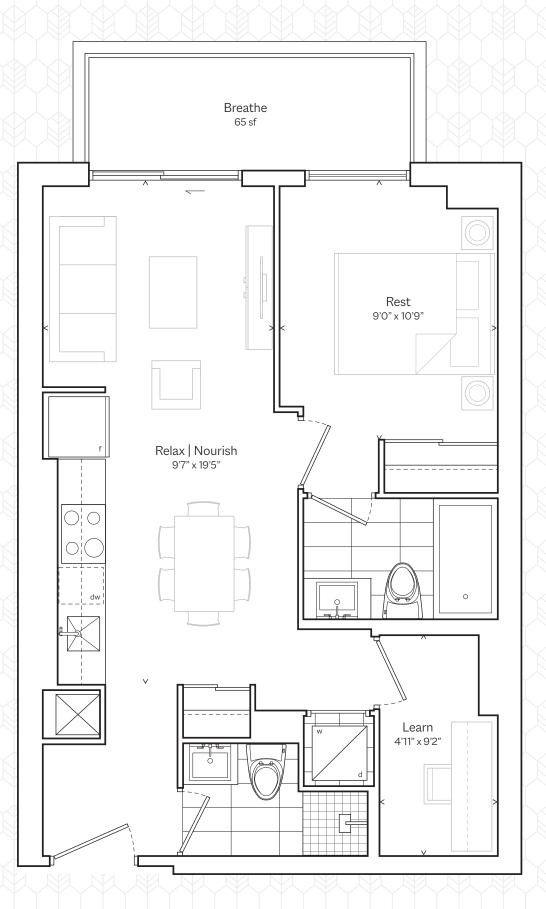






610 SF PLUS 65 SF BALCONY **675 SF TOTAL**

B7



Exterior TOTAL

Suite	Interior	Exterior	TOTAL
305	610 sf	65 sf	675 sf

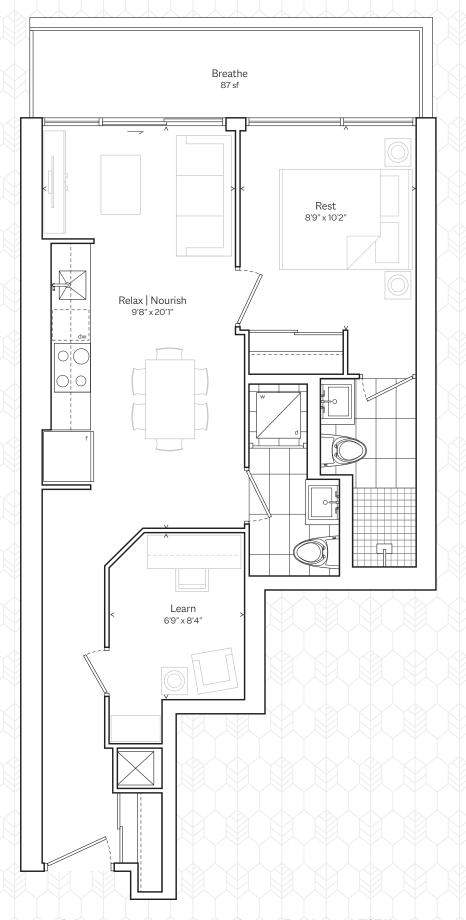






600 SF PLUS 87 SF BALCONY 687 SF TOTAL

B8



Interior Exterior TOTAL

Juite	intenor	LXterior	TUTAL
307 507 607 807	600 sf	87 sf	687 sf



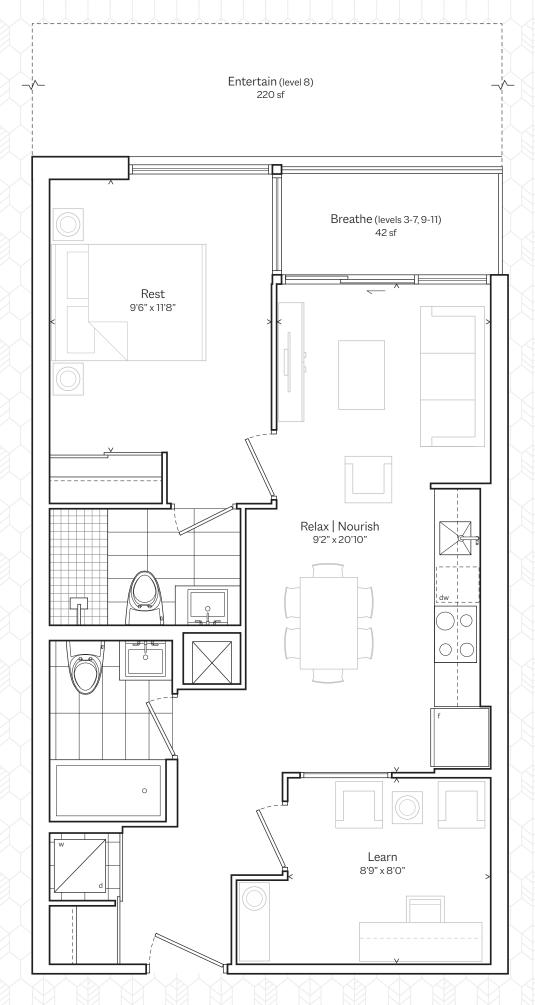




B9

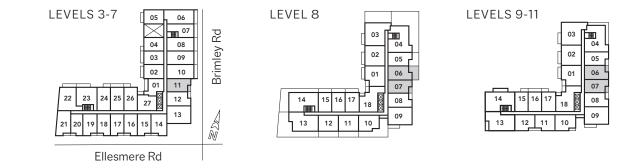
one bedroom+den

645 SF PLUS 42 SF BALCONY 687 SF TOTAL



Suite	Interior	Exterior	TOTAL	
311 511 611 711	645 sf	42 sf	687 sf	
806	645 sf	220 sf	865 sf	





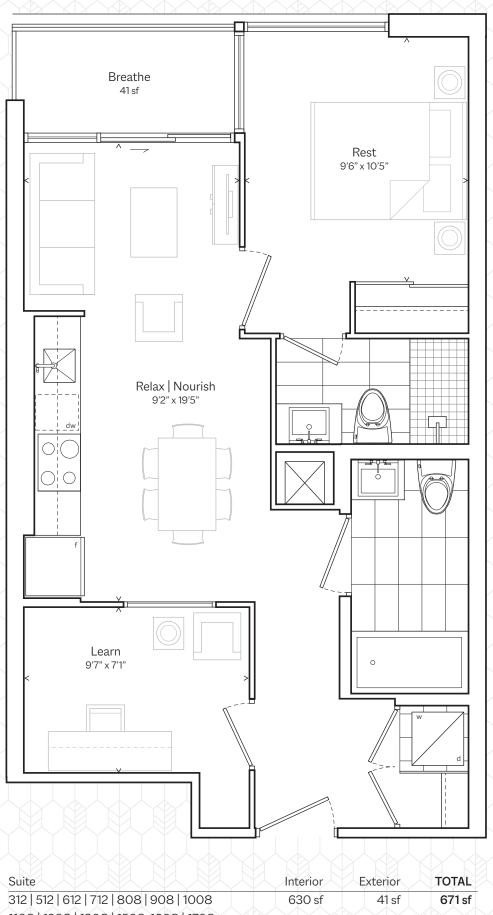




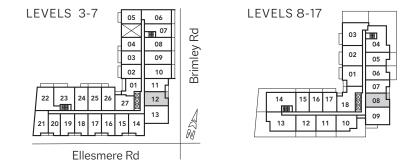
B9A

one bedroom+den

630 SF PLUS 41 SF BALCONY 671 SF TOTAL



1108 | 1208 | 1308 | 1508 1608 | 1708



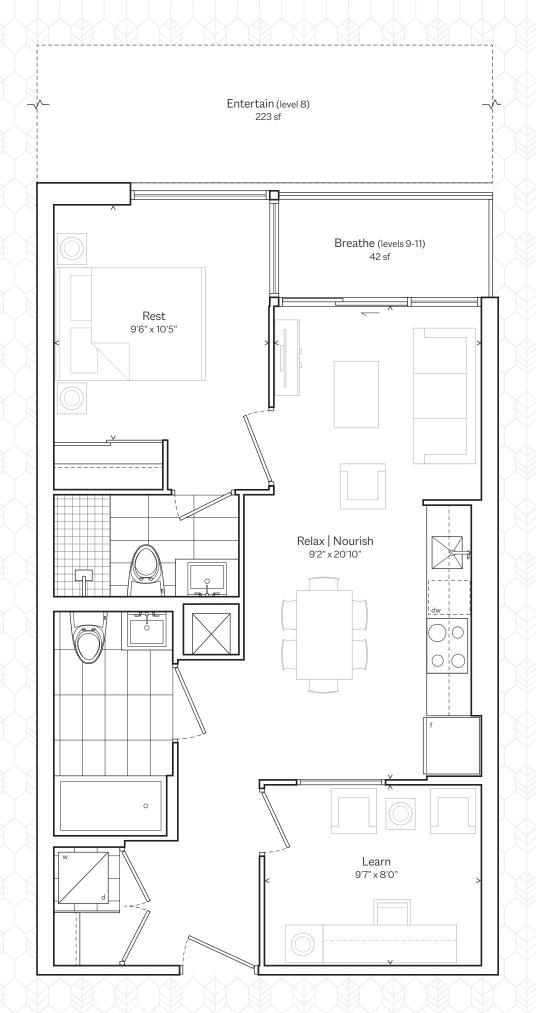




B9B

one bedroom+den

645 SF PLUS 42 SF BALCONY 687 SF TOTAL



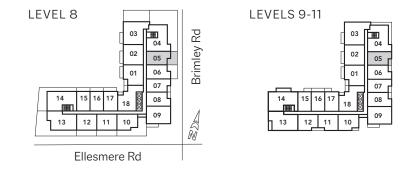
Suite

645 sf	223 sf	868 sf	
645 sf	42 sf	687 sf	
	<u> </u>		

Interior

TOTAL

Exterior



All sizes, dimensions and specifications are subject to change without notice. This plan is not to scale and is subject to architectural review and revision. In order to comply with building site conditions and municipal, structural, vendor and/or architectural requirements, actual living areas may vary from floor area stated. Floor area has been measured and may vary in accordance with Bulletin #22 published by the Tarion Warranty Corporation. window location, size and type may vary without notice. All furniture shown on marketing plans are not included. Purchasers acknowledge that the dwelling units with terraces or balconies may contain an interior step up for access to such terraces or balconies. The balcony area finishing material and any dividers, where applicable, may vary without notice. E.&O.E. © April 2021

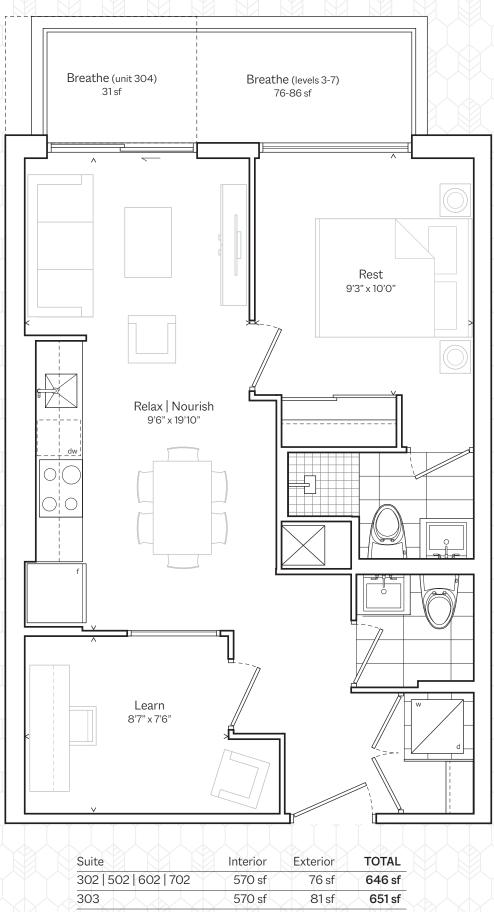




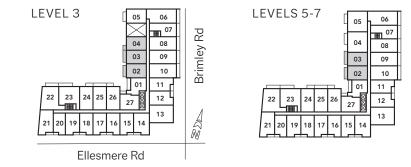
B10

one bedroom+den

570 SF PLUS 76 SF BALCONY 646 SF TOTAL



304	570 sf	31 sf	601 sf
503 603 703	570 sf	86 sf	656 sf



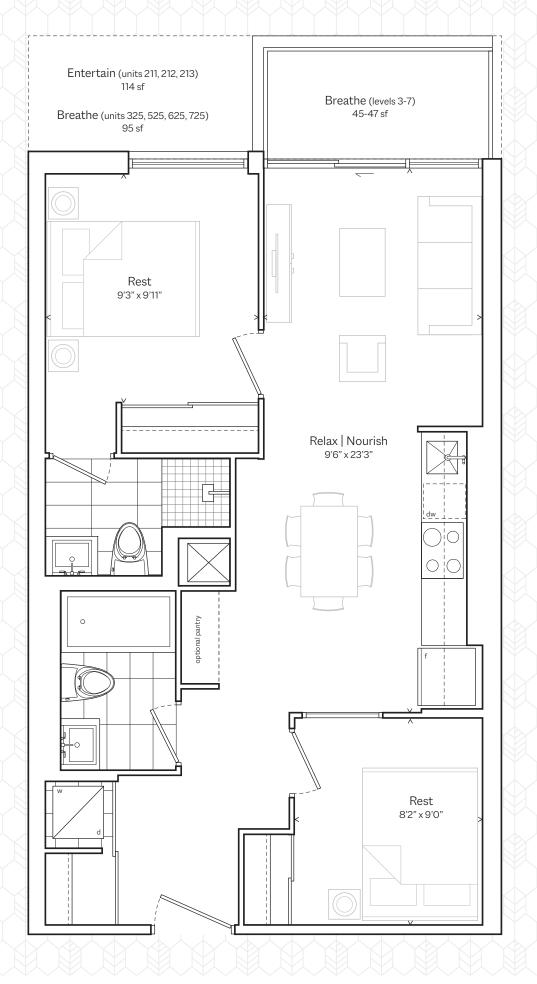
All sizes, dimensions and specifications are subject to change without notice. This plan is not to scale and is subject to architectural review and revision. In order to comply with building site conditions and municipal, structural, vendor and/or architectural requirements, actual living areas may vary from floor area stated. Floor area has been measured and may vary in accordance with Bulletin #22 published by the Tarion Warranty Corporation. window location, size and type may vary without notice. All furniture shown on marketing plans are not included. Purchasers acknowledge that the dwelling units with terraces or balconies may contain an interior step up for access to such terraces or balconies. The balcony area finishing material and any dividers, where applicable, may vary without notice. E.&O.E. © April 2021





c1 two bedroom

667 SF PLUS 47 SF BALCONY 714 SF TOTAL



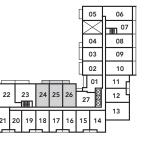
Suite	Interior	Exterior	TOTAL
211 212 213	667 sf	114 sf	781 sf
324 524 624 724	667 sf	47 sf	714 sf

325 525 625 725	667 sf	95 sf	762 sf	
326 526 626 726	667 sf	45 sf	712 sf	

LEVEL 2

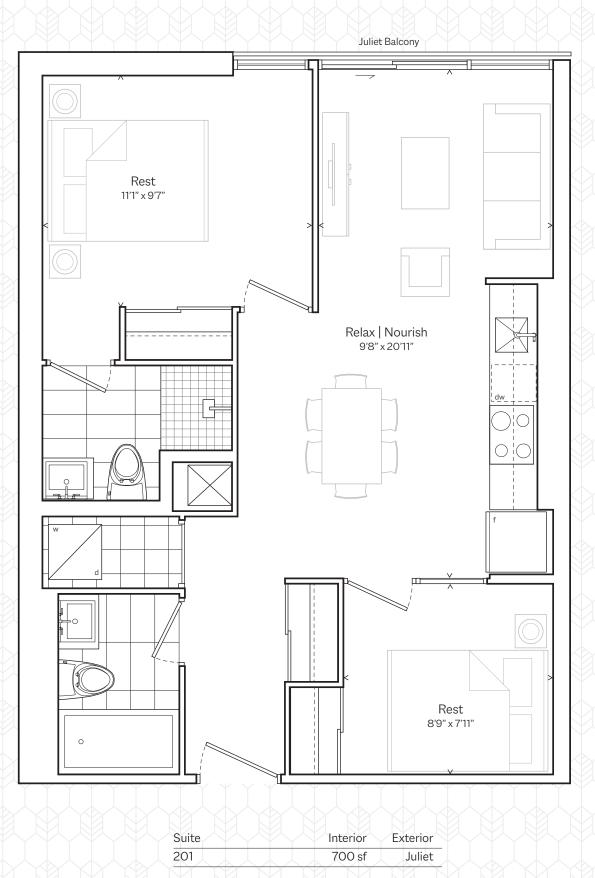


LEVELS 3-7











LEVEL 2

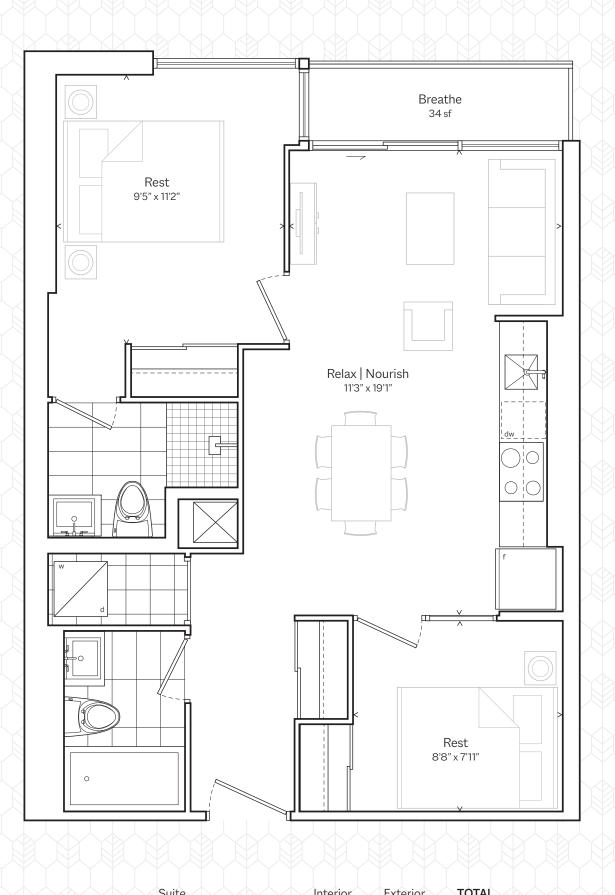






C3 two bedroom

680 SF PLUS 34 SF BALCONY **714 SF TOTAL**



Extorior TOTAL Interior

Suite	incentor	LACEITO	TOTAL	
314 514 614 714	680 sf	34 sf	714 sf	



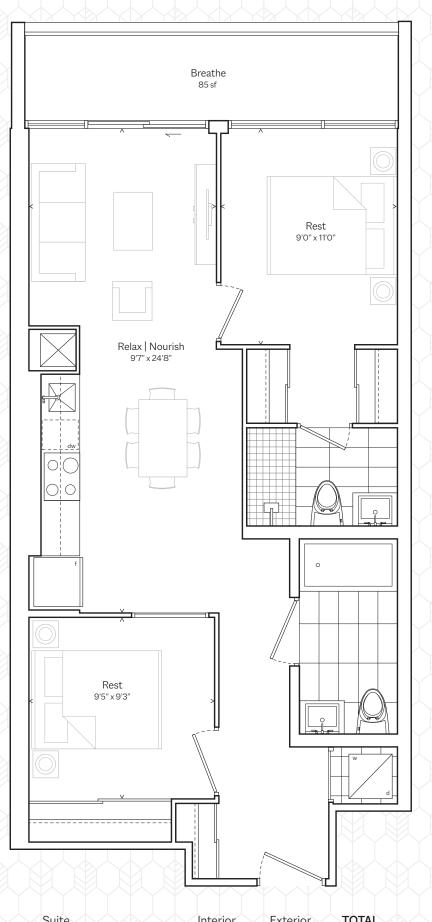






c4A two bedroom

745 SF PLUS 85 SF BALCONY 830 SF TOTAL



Juice	incentor	Exterior	IUIAL
308 508 608 708	745 sf	85 sf	830 sf



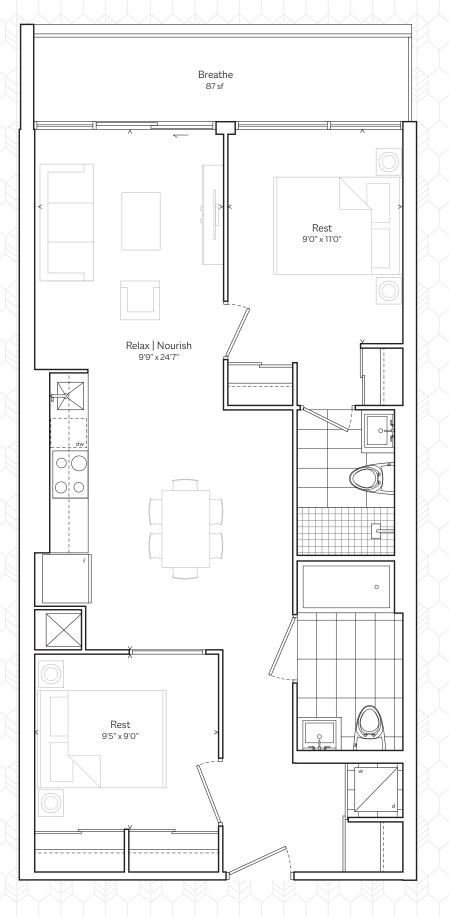




C5A

two bedroom

775 SF PLUS 87 SF BALCONY 862 SF TOTAL



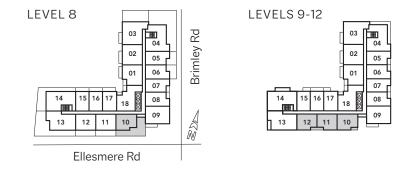
	interior	Exterior	
309 310 509 510 609 610 709 710	775 sf	87 sf	862 sf







Suite	Interior	Exterior	TOTAL
810	665 sf	565 sf	1,230 sf
910 1010 1110 1210	665 sf	36 sf	701 sf
911 912 1011 1012 1111 1112 1211 1212	650 sf	35 sf	685 sf



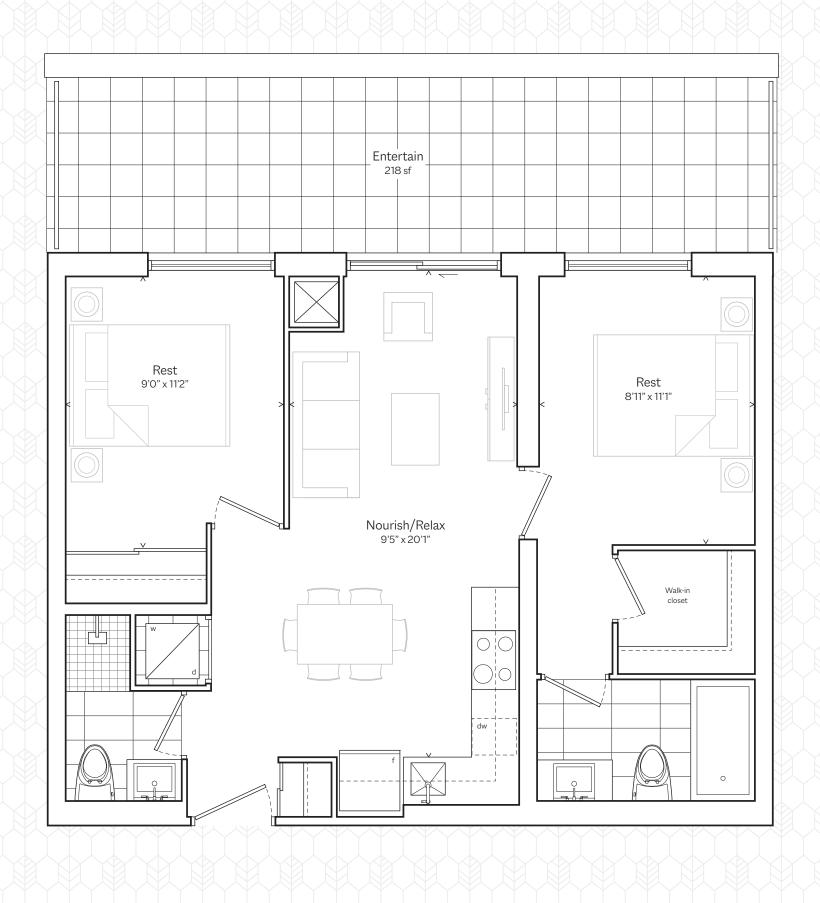
All sizes, dimensions and specifications are subject to change without notice. This plan is not to scale and is subject to architectural review and revision. In order to comply with building site conditions and municipal, structural, vendor and/or architectural requirements, actual living areas may vary from floor area stated. Floor area has been measured and may vary in accordance with Bulletin #22 published by the Tarion Warranty Corporation. window location, size and type may vary without notice. All furniture shown on marketing plans are not included. Purchasers acknowledge that the dwelling units with terraces or balconies may contain an interior step up for access to such terraces or balconies. The balcony area finishing material and any dividers, where applicable, may vary without notice. E.&O.E. © April 2021





c9 two bedroom

688 SF PLUS 218 SF TERRACE 906 SF TOTAL



Interior Exterior TOTAL

Suice	interior	LAterior	IUIAL
811 812	688 sf	218 sf	906 sf



All sizes, dimensions and specifications are subject to change without notice. This plan is not to scale and is subject to architectural review and revision. In order to comply with building site conditions and municipal, structural, vendor and/or architectural requirements, actual living areas may vary from floor area stated. Floor area has been measured and may vary in accordance with Bulletin #22 published by the Tarion Warranty Corporation. window location, size and type may vary without notice. All furniture shown on marketing plans are not included. Purchasers acknowledge that the dwelling units with terraces or balconies may contain an interior step up for access to such terraces or balconies. The balcony area finishing material and any dividers, where applicable, may vary from suite to suite based on design and material specifications. Balcony/Terrace dimensions, configuration and location are estimates only and may not be exactly as shown. Location of columns, size and type may vary without notice. E.&O.E. © April 2021

Suite





C10

two bedroom

820 SF PLUS 78 SF BALCONY **898 SF TOTAL**



Extorior TOTAL Interior

Juice	interior	LACEIIOI	TOTAL
1501 1601 1701	820 sf	78 sf	898 sf





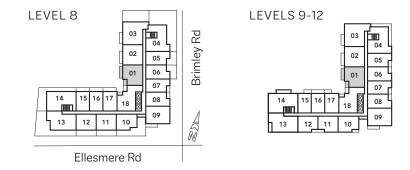


C11 two bedroom

800 SF PLUS 117 SF BALCONIES 917 SF TOTAL



Suite	Interior	Exterior	TOTAL
801 901 1001 1101 1201	800 sf	117 sf	917 sf

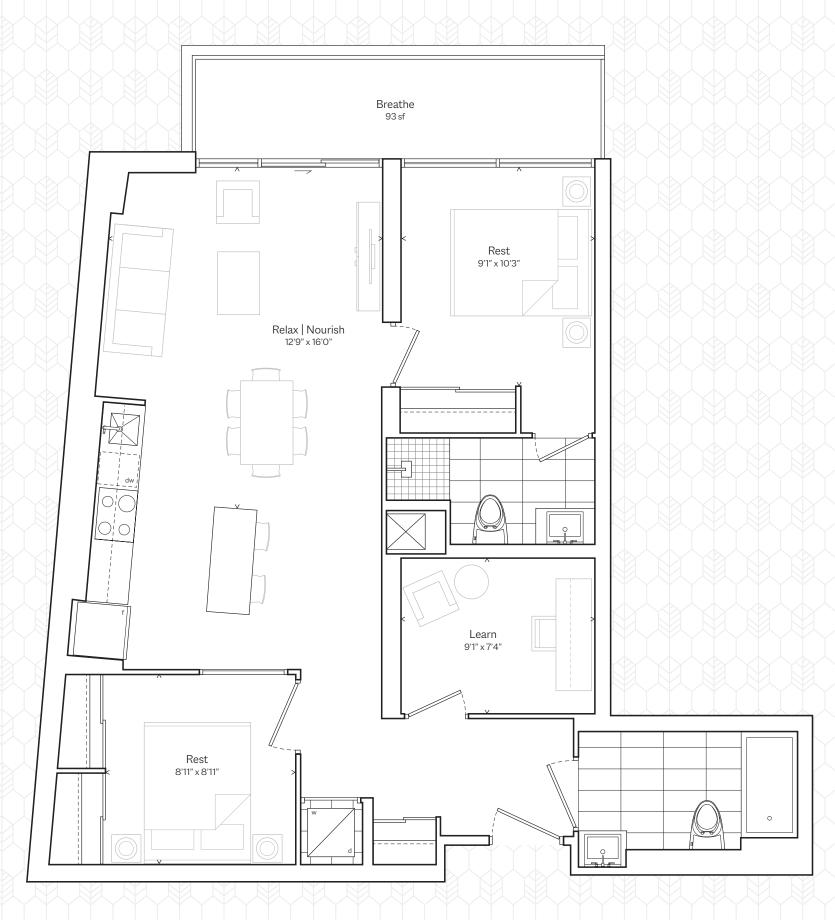






918 SF PLUS 93 SF BALCONY **1,011 SF TOTAL**

D1A



Suite	Interior	Exterior	TOTAL
322 522 622 722	918 sf	93 sf	1,011 sf

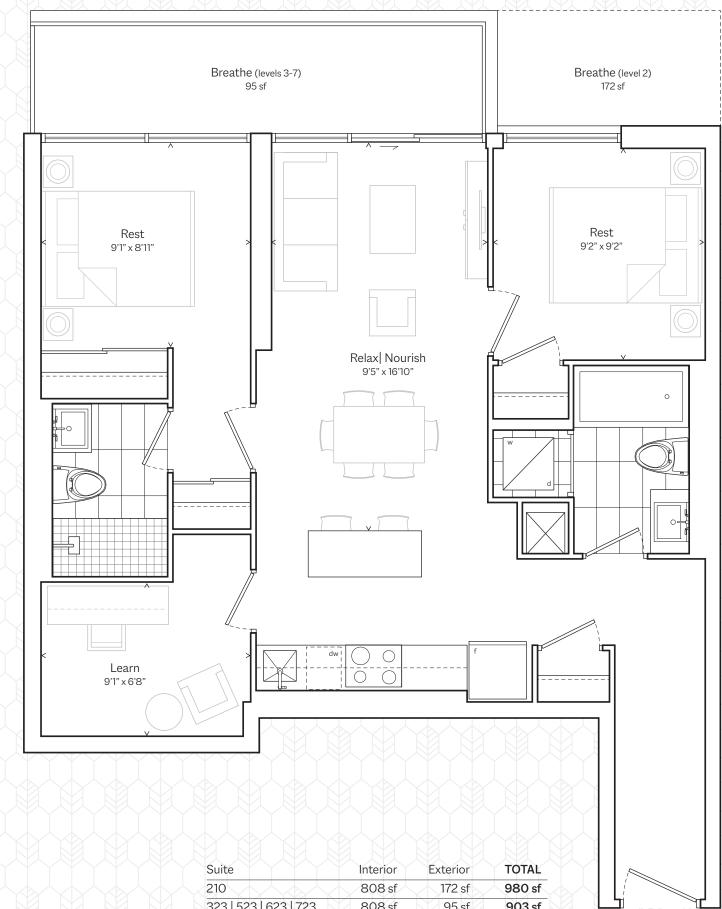






808 SF PLUS 95 SF BALCONY 903 SF TOTAL

D2

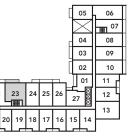


323 | 523 | 623 | 723 808 sf 95 sf 903 sf

LEVEL 2



LEVELS 3-7







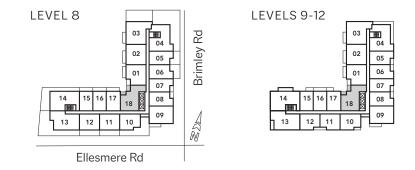
980 SF PLUS 74 SF BALCONIES **1,054 SF TOTAL**

D3



Interior Exterior TOTAL

Juite	uncertor	LALEIIOI	IOIRL
818 918 1018 1118 1218	980 sf	74 sf	1,054 sf

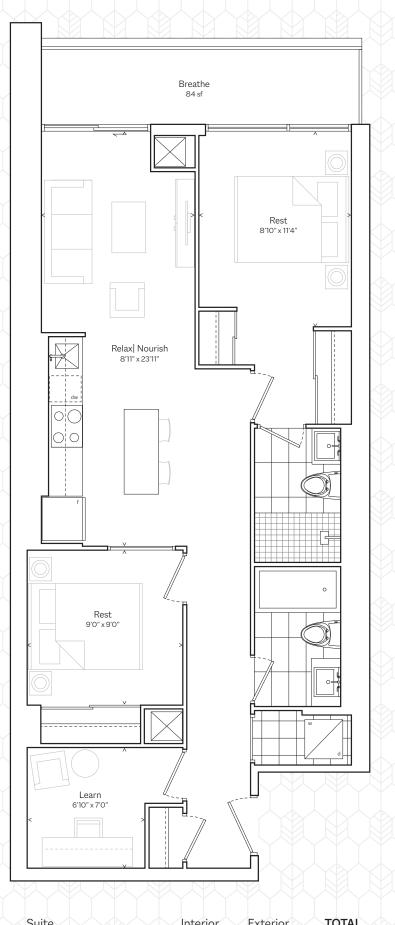






866 SF PLUS 84 SF BALCONY 950 SF TOTAL

D4



Exterior TOTAL Interior

Juite	interior	LAterior	IUIAL
306 506 606 706	866 sf	84 sf	950 sf

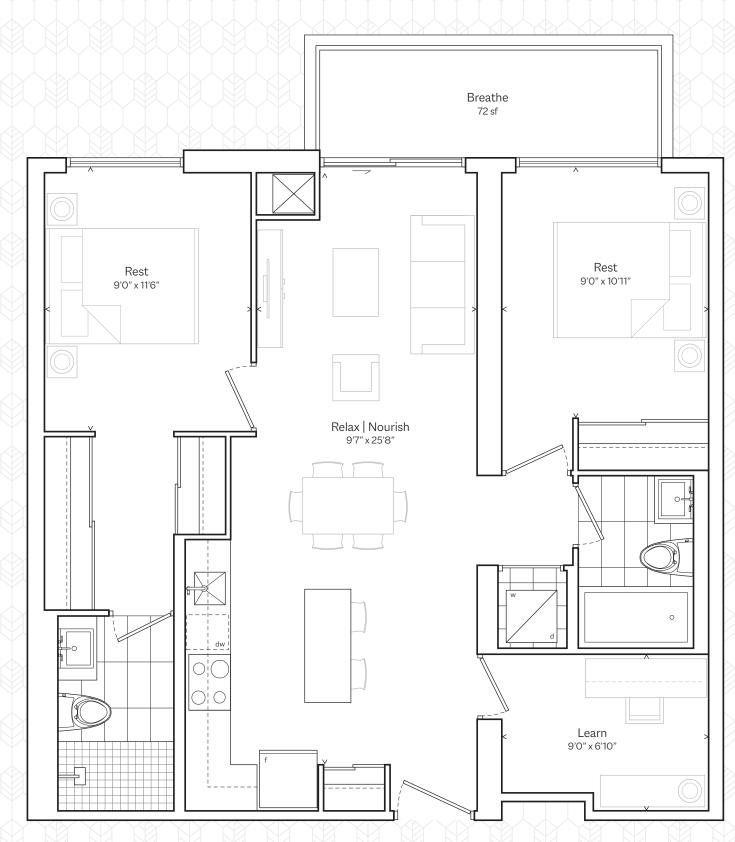






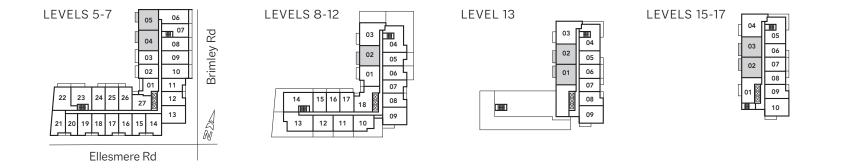
855 SF PLUS 72 SF BALCONY 927 SF TOTAL

D5



Suite	Interior	Exterior	TOTAL
504 604 704	855 sf	72 sf	927 sf
505 605 705	855 sf	65 sf	920 sf
0021002110021110211202	OFF of	21 of	006 4

802 902 1002 1102 1202	033 51	5151	000 51
1301 1302 1502 1503 1602 1603 1702 1703	855 sf	76 sf	931 sf

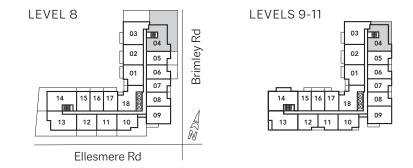






SuiteInteriorExteriorTOTAL8041000 sf1277 sf2 277 sf

004	1,000 31	1,21131	2,211 31
904 1004 1104	1,000 sf	239 sf	1,239 sf



All sizes, dimensions and specifications are subject to change without notice. This plan is not to scale and is subject to architectural review and revision. In order to comply with building site conditions and municipal, structural, vendor and/or architectural requirements, actual living areas may vary from floor area stated. Floor area has been measured and may vary in accordance with Bulletin #22 published by the Tarion Warranty Corporation. window location, size and type may vary without notice. All furniture shown on marketing plans are not included. Purchasers acknowledge that the dwelling units with terraces or balconies may contain an interior step up for access to such terraces or balconies. The balcony area finishing material and any dividers, where applicable, may vary from suite to design and material specifications. Balcony/Terrace dimensions, configuration and location are estimates only and may not be exactly as shown. Location of columns, size and type may vary without notice. E. &O.E. © April 2021

[]





D6A

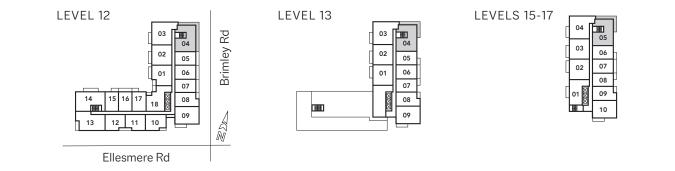
two bedroom+den

953 SF PLUS 156 SF BALCONY 1,109 SF TOTAL



SuiteInteriorExteriorTOTAL1204953 sf282 sf1235 sf

	00000	202 31	1,200 31
1304 1505 1605 1705	953 sf	156 sf	1,109 sf



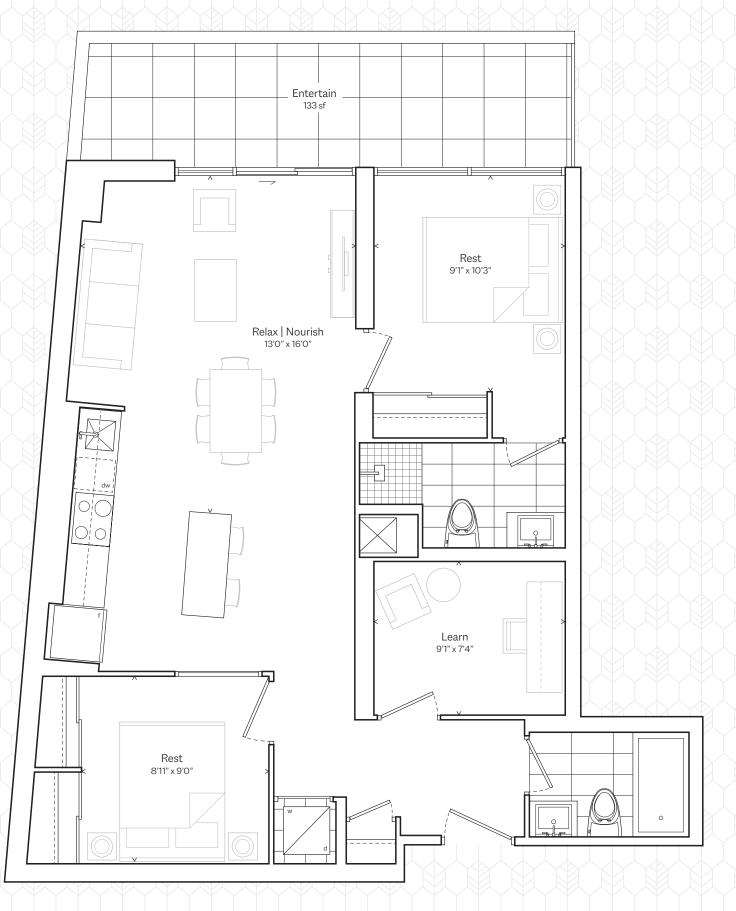
All sizes, dimensions and specifications are subject to change without notice. This plan is not to scale and is subject to architectural review and revision. In order to comply with building site conditions and municipal, structural, vendor and/or architectural requirements, actual living areas may vary from floor area stated. Floor area has been measured and may vary in accordance with Bulletin #22 published by the Tarion Warranty Corporation. window location, size and type may vary without notice. All furniture shown on marketing plans are not included. Purchasers acknowledge that the dwelling units with terraces or balconies may contain an interior step up for access to such terraces or balconies. The balcony area finishing material and any dividers, where applicable, may vary without notice. E.&O.E. © April 2021





893 SF PLUS 133 SF TERRACE **1,026 SF TOTAL**

D7



Exterior TOTAL Interior

Suite	Interior	Exterior	TOTAL
209	893 sf	133 sf	1,026 sf

LEVEL 2







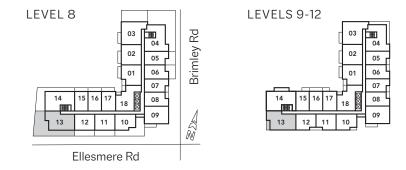
1,025 SF PLUS 67 SF BALCONY 1,092 SF TOTAL

D8



Suite	Interior	Exterior	TOTAL
813	1,025 sf	919 sf	1,944 sf
913 1013 1113 1213	1,025 sf	67 sf	1,092 sf



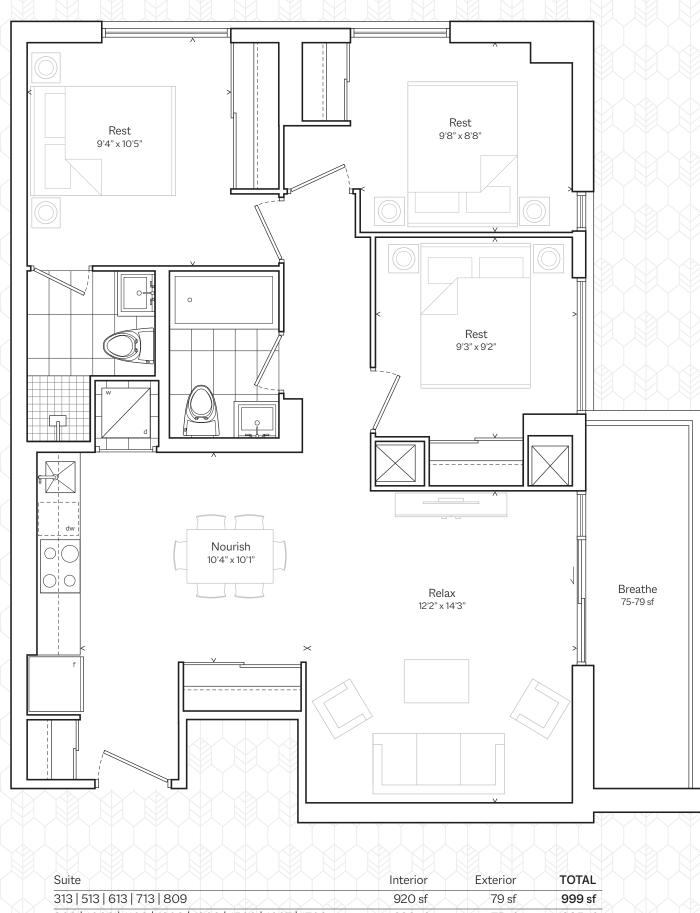




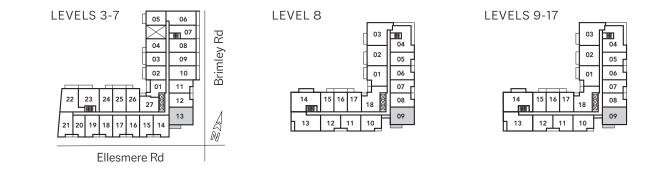


E1 three bedroom

920 SF PLUS 75 SF BALCONY 995 SF TOTAL



909 1009 1109 1209	1309 1509 1607 1709	920 sf	75 sf	995 sf
--------------------------	---------------------------	--------	-------	--------



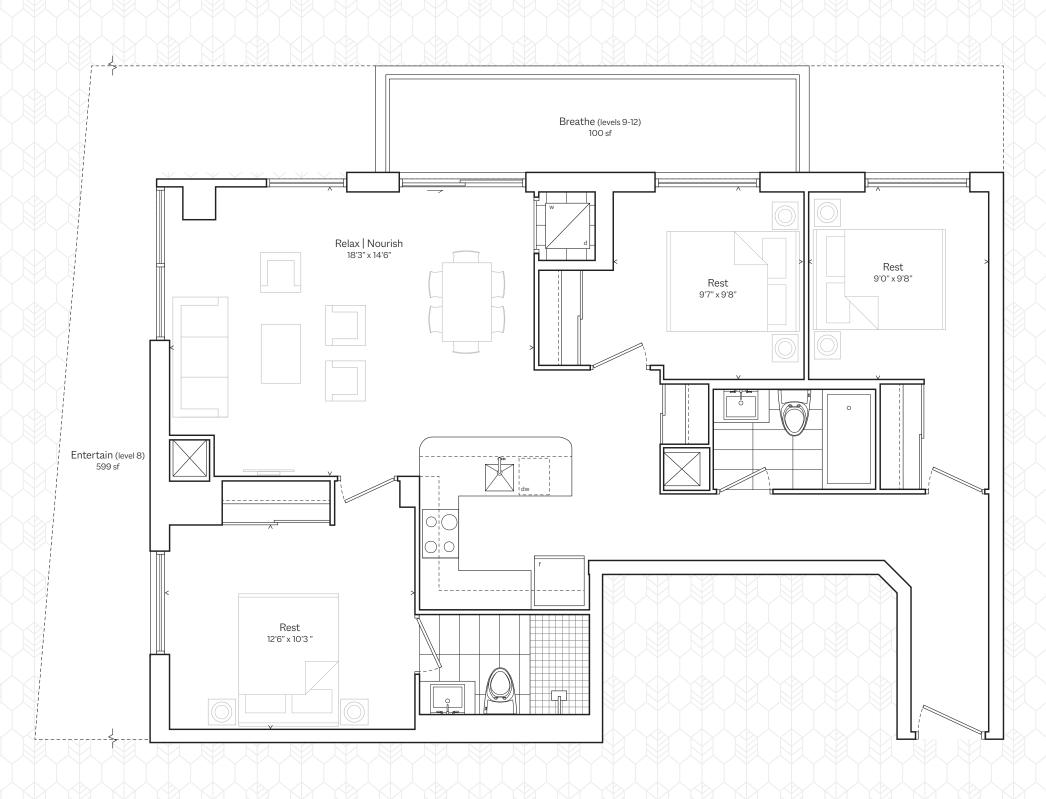
All sizes, dimensions and specifications are subject to change without notice. This plan is not to scale and is subject to architectural review and revision. In order to comply with building site conditions and municipal, structural, vendor and/or architectural requirements, actual living areas may vary from floor area stated. Floor area has been measured and may vary in accordance with Bulletin #22 published by the Tarion Warranty Corporation. window location, size and type may vary without notice. All furniture shown on marketing plans are not included. Purchasers acknowledge that the dwelling units with terraces or balconies may contain an interior step up for access to such terraces or balconies. The balcony area finishing material and any dividers, where applicable, may vary without notice. E.&O.E. © April 2021



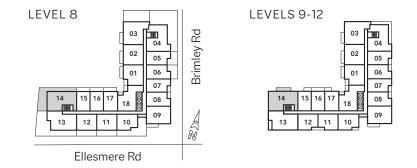


E2 three bedroom

1,060 SF PLUS 100 SF BALCONY 1,160 SF TOTAL



Suite	Interior	Exterior	TOTAL
814	1,060 sf	599 sf	1,659 sf
914 1014 1114 1214	1,060 sf	100 sf	1,160 sf







three bedroom

1,026 SF PLUS 72 SF BALCONY 1,098 SF TOTAL



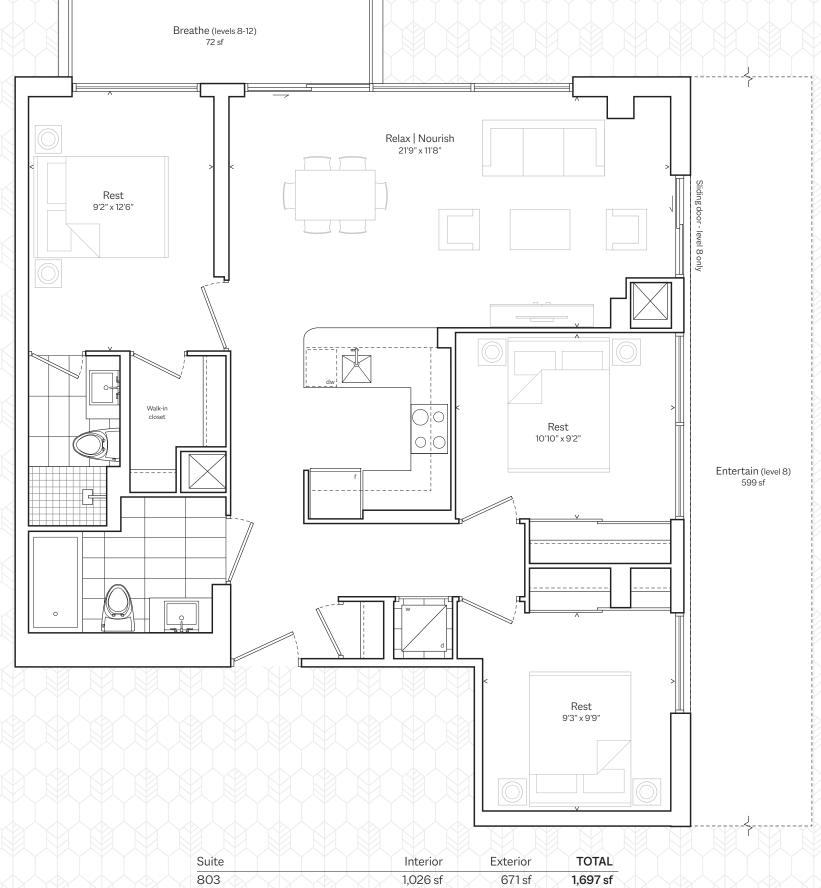
Exterior TOTAL Interior

Juite	niterior	LACELIOI	IVIAL
1303 1504 1604 1704	1,026 sf	72 sf	1,098 sf









	1,020 01	01101	.,
903 1003 1103 1203	1,026 sf	72 sf	1,098 sf

